# New and Enhanced HatchLatch®

Locks the Door on Unsafe Elevator Cab Openings


Reduce your liability exposure with the *HatchLatch* cab door safety latch from Adams. Some of the most devastating accidents occur when riders pry open the doors of a stalled elevator and try to lower themselves to the landing below. The *HatchLatch* ensures elevator cab doors stay shut and locked between landing zones. Passengers are kept safely inside in the event of a stall or breakdown.

### The Most Reliable – and Now You'll Know It

A cab door latch offers critical protection. You need reliable performance you can depend on day in and day out. *HatchLatch* offers a list of new self-monitoring features so you'll always know it's in place and getting the job done.

**Redundant Circuitry** keeps a single electrical failure from crippling essential operation.

- Battery Backup to maintain operation when mainline power is lost for up to 4 hours. Battery Monitor periodically tests battery strength and sounds an alarm and pulses an LED if battery power approaches an unsafe level.
- Battery-Charging Control Circuitry prevents low battery from drawing too much power and inhibiting proper AC operation of unit.
- Solenoid Detection control board monitors solenoid operations. It can detect plunger movement and any open circuit feeding the solenoid.
- Photoeye Detection control board detects failure of door zone photo eye and sounds an audible alarm.





## New and Enhanced HatchLatch®

Locks the Door on Unsafe Elevator Cab Openings

HatchLatch® comes standard with all the material you need to protect one elevator up to five floors. To protect more than 5 floors, order additional reflective tape

(see table below).

#### Here's how it works:

#### **Reflective Tape**

You position pieces of reflective tape in the hatchway inside the landing zone and on the door operator.

#### **First Photoeye**

When the first of the two HatchLatch photoeyes "sees" the tape in the hoistway, it senses that the elevator is inside the landing zone.

#### **Second Photoeye**

When the second HatchLatch photoeye "sees" the tape on the door operator, it picks up a solenoid-controlled plunger.

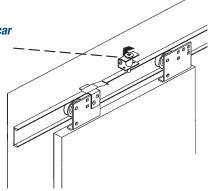
#### **Plunger**


The plunger rises out of the way, clearing the door roller or blocking bracket as the door opens.

#### No Exit! Zone

Between landing zones, the photoeye senses no tape reflection...and the plunger holds its door-blocking position.

Photoeyes mounted on the car signal a solenoid to "pick" a metal plunger and allow free door movement only when the car is safely inside a landing zone





	IIAIOIIE	AIOH ENHANCED	Oomi LLIL
Call out	Adams part no.	Description	
A B C D E F G	A835RPLBOX A835R2 A835HKA3 A835SYSBK A835PH A835RA A835BB	EDR ASS'Yw/Box ( Reflective Tape, 2" Hard Ware Kit Solenoid w/9ft cab Photoeye w/bracke Reflective Angle Bracket, 7 GA x 5"	x 10 ft (for up to 5 floors) le and Z bracket et and 9ft cable
REPLACEMENT PARTS AND ACCESSORIES			
Call out	Individually numbered items below are part of lettered sub-assemblies above.  Adams part no. Description		
1 2 3	A835MC A835R2P A835S1	Hatch Latch "Mone Reflective Tape, 2" Solenoid w/ 9 ft cal	x 150 ft (for up to 75 floors)

Plunger for Solenoid

**Bracket (for Photoeye)** 

Solenoind Mounting bracket Solenoid Plunger "Z" bracket

Dust cap for Solenoid plunger - yellow

Hatch Latch Transformer (inside box, not shown)

HATCHLATCH® ENHANCED — COMPLETE



A835PL

A835 DC

A835SBA3

A835ZC PS1250-F

A835XF

**A835PH - BTK** 



#### **United States**

Phone: 800-929-9247 Fax: 847-581-2949 adams\_parts@adamselevator.com adams\_safety@adamselevator.com

5

6

8

#### Canada

**Battery** 

Phone: 800-268-5392 Toronto: 416-253-6661 Fax: 416-253-1662

#### International

Phone: 847-965-0700 Fax: 847-965-3758